

Removing OMP's with innovative adsorbens DEXSORB® Aquatech, 8 november 2023

Jaïr Dan, Witteveen+Bos

iotem



Project	DEXfilter STOWA lenW Project		
Client	Water Authority Zuiderzeeland		
Document	Pilot DEXSORB at WWTP Lelystad		
Status	Definitive		
Date	13 november 2023		
Reference	129594/23-018.094		
Project code	129594		
Project Leader	J. Dan MSc		
Project Director	Dr. ir. A.F. van Nieuwenhuijzen		
Author(s)	J. Dan MSc		
Checked by	T.P.M. Spit MSc		
Approved by	J. Dan MSc		
Initials	D		

The Quality management system of Witteveen+Bos has been approved based on ISO 9001. © Witteveen+Bos

No part of this document may be reproduced and/or published in any form, without prior written permission of Witteveen+Bos Consulting engineers, nor may it be used for any work other than that for which it was manufactured without such permission, unless otherwise agreed in writing. Witteveen+Bos Consulting engineers does not accept liability for any damage arising out of or related to changing the content of the document provided by Witteveen+Bos Consulting engineers.

Witteveen+Bos Raadgevende ingenieurs B.V. | Leeuwenbrug 8 | P.O. Box 233 | 7400 AE Deventer | The Netherlands | +31 570 69 79 11 | www.witteveenbos.com | CoC 38020751



Content

- 1. What is DEXSORB?
- 2. Pilot research at WWTP Lelystad
- 3. Evaluation of pilot performance
- 4. Future outlook
- 5. Questions & Answers

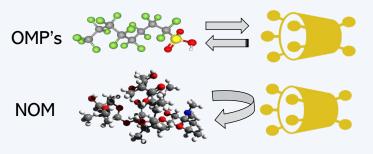


1. What is DEXSORB®?



What is **DEXSORB**?

- ✓ Biobased, innovative adsorbens based on cyclodextrine
- ✓ Selective OMP removal by size-exclusivity



- ✓ Chemical regeneration with (m)ethanol
- ✓ Fast adsorption kinetics (equilibrium reached after 15 min.)





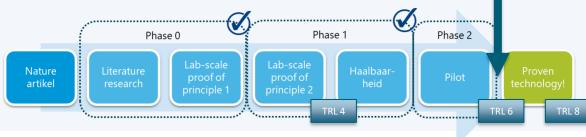
2. Pilot research at WWTP Lelystad

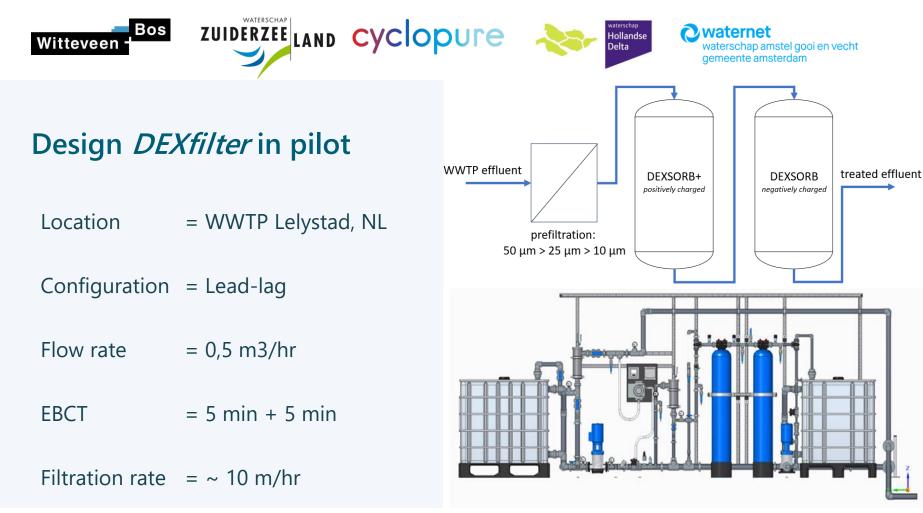




Goals of pilot research

- ✓ Development TRL 4 (lab) to 6 (pilot) on Dutch WWTP effluent;
- ✓ Evaluation of OMP-removal performance
- ✓ Evaluation of operational parameters of DEXfilter



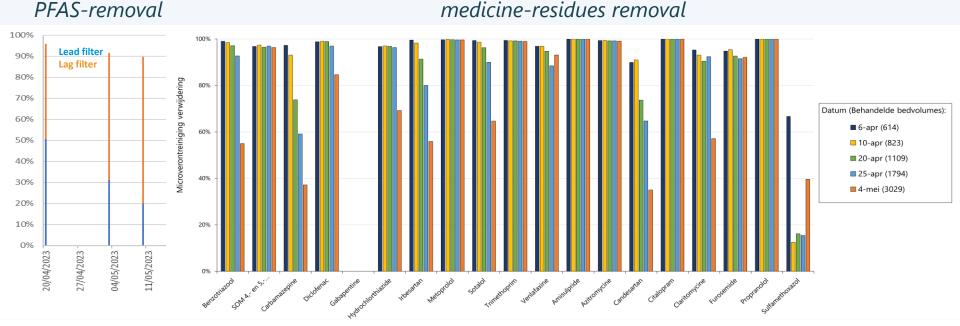




3. Evaluation of pilot performance

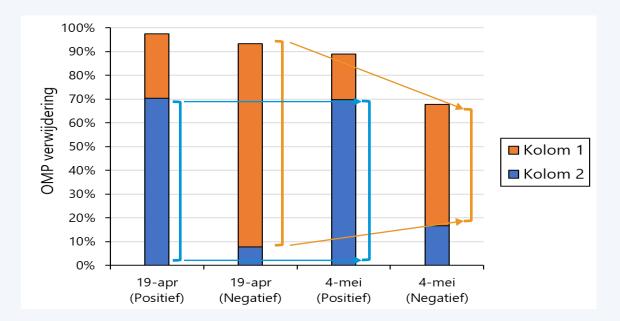


DEXfilter shows good removal of OMP's until 4.000 BV's



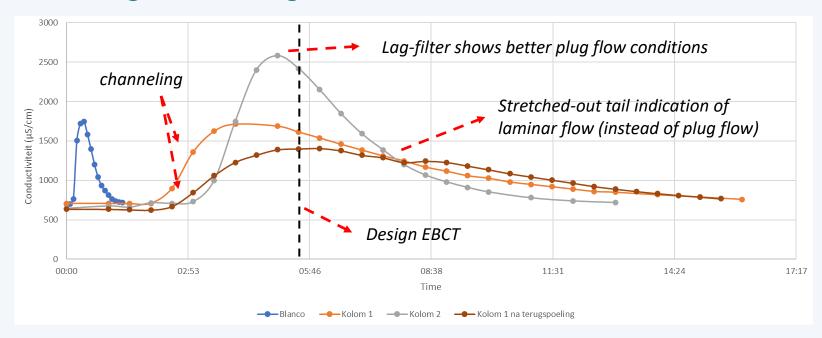


Then, sudden reduction OMP-removal in lead-filter





Channeling leads to significant reduction of EBCT






Solution: recommended optimization to filter design

1. Ensuring good, plug flow conditions by adequate filter design;


2. Effective backwash-regime by using water and air scouring;

3. Prevent stratification and washing out of granules during backwash











4. Future outlook



Scenario definition for cost & CO₂-footprint calculation

4.000 BV's not a realistic scenario after optimization of filter design, so:

Scenario 1: 20.000 BV's, or approximately 6 months of operation

Scenario 2: 40.000 BV's, or approximately 12 months of operation

Scenario's not confirmed with pilot, further research/validation needed!



	UNIT	PACAS	Ozone + Sand Filtration	DEXfilter ³
CO ₂ -footprint ¹	g CO ₂ /m ³	122	128	98-176
Costs ¹	€/m³	0,05	0,17	0,11-0,29
Removal Efficiency Dutch guide substances ²	%	70-75%	80-85%	70-80%

¹ 1 Per treated m3 wastewater: peak dry weather flow must be treated. **Please note: standardized cost and CO2 levels for 2018**; recalibration of all CO2- and cost levels will take place during the evaluation of the Innovation Program in 2024

² Overall Removal Efficiency of effluent wwtp to influent wwtp (including bypass post treatment) for 7 of 11 guide substances: benzotriazool, carbamazepine, diclofenac, irbesartan, gabapentine, metropolol, hydrochloorthiazide, mixture of 4- en 5-methylbenzotriazool, sotalol, trimethoprim en venlaflaxine in every 24h or 48h flow or time proportional sample. The sampling has to take the hydraulic retention time of the wwtp into account.

³ CO2-footprint and costs are calculated for an estimated run time of the DEXfilter of 20.000 BV's (realistic) and 40.000 BV's (optimistic). These run times are not confirmed in the pilot research. These run times are estimated to be reachable after optimalization of the filter design.

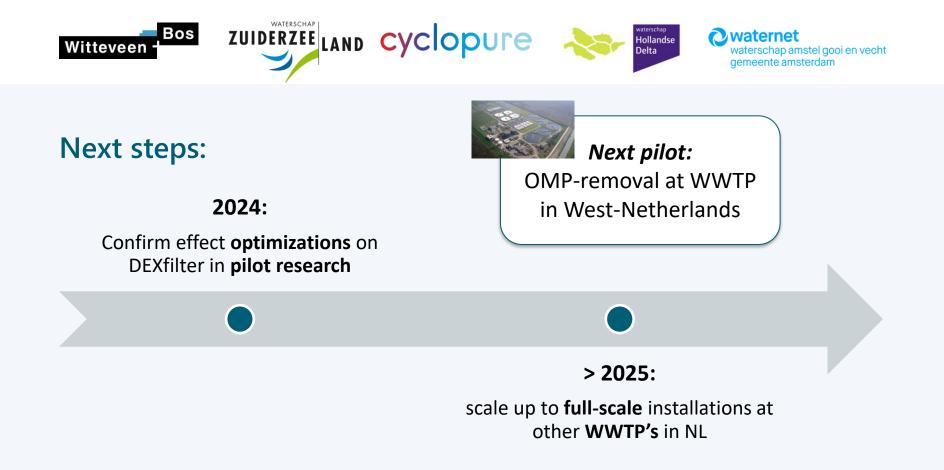
Consequences stricter removal efficiencies Proposal EU Urban Wastewater Treatment Directive (80% in EU in stead of 70% in NL and different guide substances):

- PACAS will have a footprint of 160 g CO2/m3 and a cost level of € 0,08/m³;
- no changes for ozone
- no changes for DEXfilter



Key take-aways of pilot research

- ✓ DEXfilter shows promising results on OMP (incl. PFAS) removal
- ✓ Optimizations in filter design needed to ensure good hydraulic conditions
- ✓ Good hydraulic conditions are expected to lengthen run time
- ✓ If optimizations are succesfully implemented, DEXfilter is cost- and CO2-competitive
- ✓ Primary target: WWTP's with both medicine-residue and PFAS contimanation





Thank you for your attention!

Jaïr Dan, Witteveen+Bos, jair.dan@witteveenbos.com





Tackling Micropollutants in Wastewater Results of the Dutch Innovation and Implementation Program



Rijkswaterstaat Ministry of Infrastructure and Water Management November 8 and 9 2023 Aquatech Amsterdam